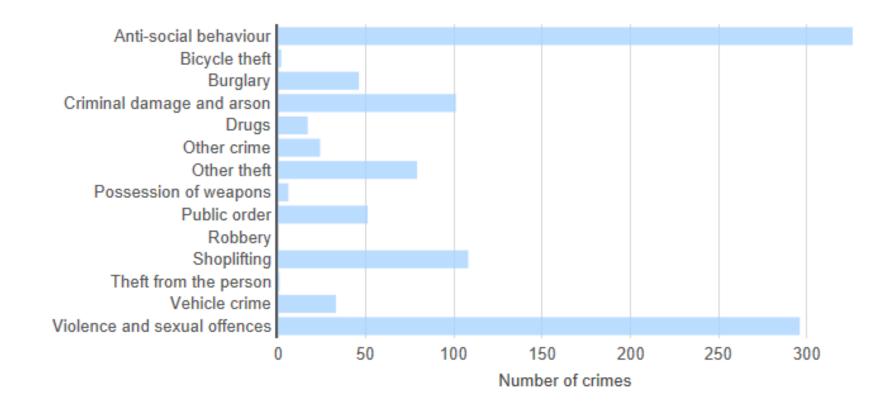
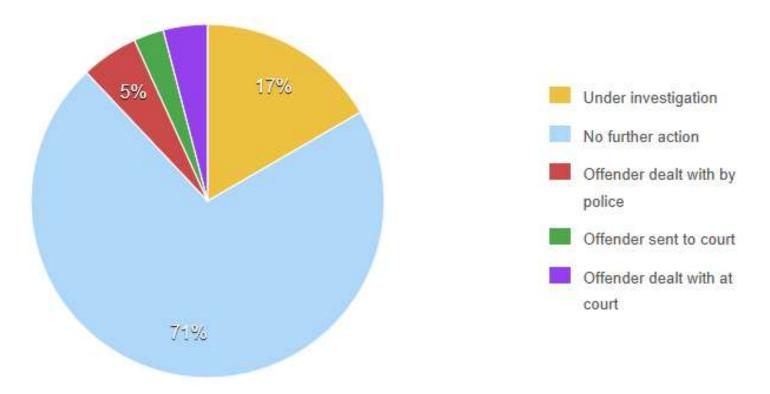
Agenda no. 7

## Comparison of crime types in this area between February 2017 and January 2018



Crime type 🌲	Total ≑	Percentage ≑
Anti-social behaviour	326	29.91%
Bicycle theft	2	0.18%
Burglary	46	4.22%
Criminal damage and arson	101	9.27%
Drugs	17	1.56%
Other crime	24	2.20%
Other theft	79	7.25%
Possession of weapons	6	0.55%
Public order	51	4.68%
Robbery	0	0.00%
Shoplifting	108	9.91%
Theft from the person	1	0.09%
Vehicle crime	33	3.03%
Violence and sexual offences	296	27.16%

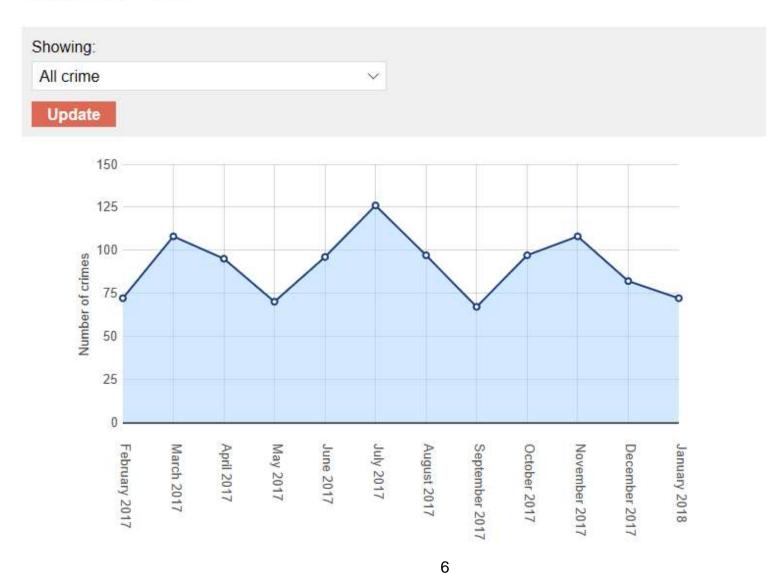
## Comparison of outcomes in this area between February 2017 and January 2018



Outcome type	Total	Percentage
Under investigation	127	16.62%
Under investigation	86	11.26%
Status update unavailable	41	5.37%
No further action	545	71.34%
Formal action is not in the public interest	3	0.39%
Further investigation is not in the public interest	0	0.00%
Investigation complete; no suspect identified	309	40.45%
Unable to prosecute suspect	233	30.50%
Offender dealt with by police	40	5.24%
Action to be taken by another organisation	0	0.00%
Offender given a drugs possession warning	3	0.39%
Offender given penalty notice	0	0.00%
Offender given a caution	13	1.70%
Local resolution	24	3.14%
Offender sent to court	21	2.75%
Suspect charged	21	2.75%

Offender dealt with at court	31	4.06%
Court case unable to proceed	7	0.92%
Defendant sent to Crown Court	2	0.26%
Defendant found not guilty	0	0.00%
Offender given absolute discharge	0	0.00%
Offender given conditional discharge	2	0.26%
Offender ordered to pay compensation	2	0.26%
Offender fined	4	0.52%
Offender deprived of property	0	0.00%
Offender given community sentence	3	0.39%
Offender given suspended prison sentence	4	0.52%
Offender sent to prison	3	0.39%
Offender otherwise dealt with	0	0.00%
Court result unavailable	4	0.52%

# Crime levels in this area between February 2017 and January 2018



Month 🗘	Total 🗢
January 2018	72
December 2017	82
November 2017	108
October 2017	97
September 2017	67
August 2017	97
July 2017	126
June 2017	96
May 2017	70
April 2017	95
March 2017	108
February 2017	72

1

### <u>Agenda no. 8</u>

### Cornwall Council Report

After the elections in May 2018

Councillor Frank was elected for Saltash South. Her roles in the council are as follows She was elected as Vice chair of Cornwall Council. Her committee roles remain around children, with a lot of the focus over the past year on the proposal to set up a not-for- profit company, which will be wholly owned by Cornwall Council, to deliver children's services. Cornwall Councils Children and Family services are rated by OFSTED as being in the top 25% in the country and this strong position has enabled Cornwall Council to secure a one- off grant of £1.9 million to prepare a business case for the proposed new company. The business case for the company will be submitted to Cornwall Councils Cabinet for debate at the end of June.

Hilary is also a member of the Chief Officers Employment Committee, which meets when necessary to appoint senior staff. Most recently, in December 2017, we carried out the interview process for the new Director of Adult Social Care and Health, a post that is jointly funded between the NHS and Cornwall Council.

Councillor Holley was elected for Saltash East. His roles on the Council are as follows He is the Chairman of Road Safety, Chairman of the Community Gateway network, Chairman of the Pensions Committee and also on the Planning Committee.

Councillor Tamlin was elected for Saltash West. His roles are on the Tamar Bridge Committee and also the Planning Committee. He has also spent a great amount of time on the Boundary Review.

Councillor Lennox- Boyd was elected for Saltash North. Her roles on the Council are Licensing, Planning and to be added to the Mount Edgcumbe Committee.

The objectives of all our four Councillors is to fight for Saltash and S East Cornwall not purely Truro Central.

GI4G The Environment Growth Strategy is a very exciting plan where European funding of almost 3 million pounds, Cornwall Council 670,000. And Exeter University of 32.500 which will focus on Urban green spaces owned by Cornwall Council which Saltash is one of 7 Cornish towns to benefit areas to be decided upon will be put to the public for consultation in March.

The A38 is paramount with Road Investment Strategy 1-3 which will be focusing on the Carkeel to Bodmin stretch Cornwall Council are contributing towards. The case for action is to consider the safety and economic benefits for S E Cornwall.

Saltash Town Council Reports Pack (3)

Meeting: Annual Meeting with Parishioners Date: 08.03.18.

There will be a meeting with Cornwall Council and Highways England in March regarding The Carkeel roundabout update on how the new scheme is working out and how it can be improved.

The Boundary Commission as it's known is reducing the number of County Councillors from 123. After discussion of an even lower number it was voted by the Council to a number of 87. The proposals of the commission are as follows Saltash West, Saltash North, Saltash South target electorate 5163

West 5053 North 5354 South 5202 The West to cover Landrake, Cargreen and surrounding area. This is still to be decided on recommendation. This is what Cornwall Boundary Committee have submitted. We have been asked to name suggestions for our Wards some of the names suggested are;

86 Essa. 85 Saltash Tamar. 84 Cornwall Gateway.

Cornwall budget

In 2009, the Government grant to Cornwall Council was £404 million. By 2017, this had fallen to £87 million. At the same time, the ageing population is causing a huge increase in demand on the Councils adult care services. This has all meant that balancing the budget this year has been a major challenge. Cornwall Council has been forced to make more cuts in its services, as well as reluctantly having to increase Council tax by 4.99%, of which 2% will be dedicated to adult social care.

Headline items from the Cornwall Council budget:

- Protecting vulnerable children, adults and families with a 10% (£41m) increase in funding for Adult Social Services and a 5% (£4m) increase to children and family services.
- Providing capital investment to build 1,000 homes.
- Providing the foundation living wage for Council staff and all Council contracts, which will help support the local economy by boosting local wages by £10m each year.
- £1.2m to citizens advice Cornwall over four years.
- Bringing long term empty properties into use by changing a 100% council tax premium from April 2019.
- Investing over £800m through the capital programme in new and improved housing, major highways and transportation links and projects supporting the economic growth.
- Providing community network panels an allocation of £1m per year to determine local highway capital works.
- Extra provision for care leavers who will now receive additional support with their council tax; continued support for those in need with paying their council tax bills.

### Saltash Town Council Reports Pack (3)

Meeting: Annual Meeting with Parishioners Date: 08.03.18.

The Councils business plan for 2018-2022, containing more financial detail and outlining the council's priorities, is available on the Cornwall Council website. It is clear that the ageing population growing at a rapid pace will continue to put an increasing demand on services. It is also clear that Cornwall Council is not alone in facing these pressures; local authorities across the country are grappling with similar issues. Northamptonshire county council, for example, issued a section 114 notice in February 2018, signalling it is close to effective bankruptcy. One of the issues is that the model being used by central government to calculate funding is outdated and weighted in favour of urban areas. Cornwall Council has launched a campaign to lobby government to change its funding model to better reflect need. Changes could deliver an extra £39 million for Cornwall every year, so please sign up to the fair funding campaign.

Cornwall Council are refreshing the two large parks on Yellow Tor Road. The parks will be cleaned and existing equipment will be refurbished, some new equipment will be installed replacing things that have been removed. The public have been consulted on both which age groups should be catered for and which type of equipment should be installed. The equipment chosen received 60% of the votes and the plan is to install it in May.

Councillor Sheila Lennox-Boyd